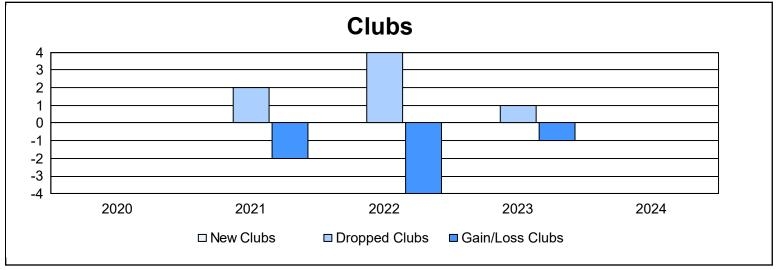
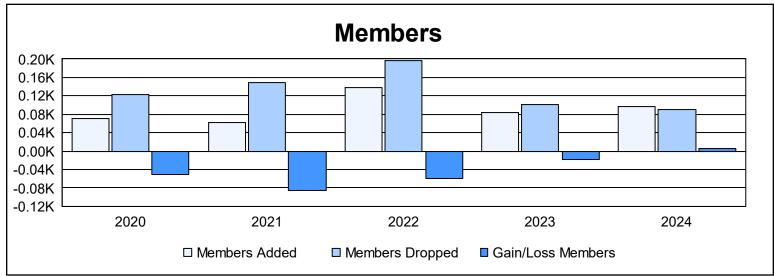
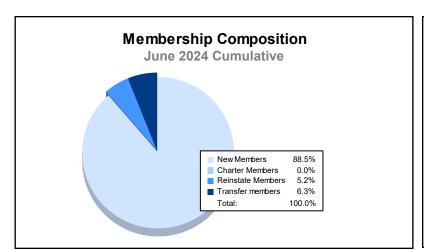
District 14 T

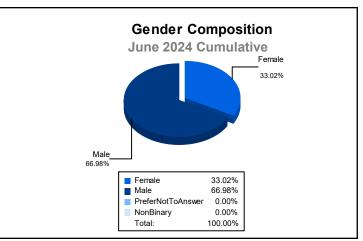
As of June 2024 Cumulative

| Year | New Clubs | Dropped Clubs | Gain/ Loss Clubs | New Members | Charter Members | Reinstate Members | Transfer Members | Total Member Added | Total Members Dropped | Gain/ Loss Members |
|-----------|--------------|------------------|------------------------|----------------|--------------------|----------------------|---------------------|--------------------------|-----------------------------|--------------------------|
| 2019-2020 | 0 | 0 | 0 | 57 | 6 | 4 | 4 | 71 | 122 | -51 |
| 2020-2021 | 0 | 2 | -2 | 53 | 3 | 6 | 1 | 63 | 148 | -85 |
| 2021-2022 | 0 | 4 | -4 | 124 | 4 | 5 | 5 | 138 | 197 | -59 |
| 2022-2023 | 0 | 1 | -1 | 74 | 3 | 4 | 2 | 83 | 102 | -19 |
| 2023-2024 | 0 | 0 | 0 | 85 | 0 | 5 | 6 | 96 | 90 | 6 |
| Average | 0 | 1 | -1 | 79 | 3 | 5 | 4 | 90 | 132 | -42 |









MBR0065 Page 2 of 2 8/14/2024 5:22:49PM